

**Natural heritage** (năch'rəl hĕr'ĭ-tĭj) n. the legacy of the natural world that is inherited from the past and maintained for the benefit of current and future generations

# Virginia Natural Heritage Program

Drawings on this activity represent just a few of the natural heritage resources protected by the Virginia Natural Heritage Program. Botanists, zoologists, ecologists and other staff work to conserve the state's rare flora and fauna (those are fancy words for plants and animals), as well as natural communities.

They accomplish this by:

- Identifying Virginia's unique biodiversity
- Managing information about rare species, natural communities and open space
- Reviewing possible impact to rare species habitats and natural communities
- Conserving important natural areas through a variety of management tools

The Virginia Natural Heritage Program also is responsible for Virginia's Natural Area Preserve System. Natural area preserves range from the beaches to the mountains of Virginia and protect some of the best examples of natural communities and rare plants and animals. There are currently 63 natural area preserves. Many offer opportunities for short hikes and nature study.

The Virginia Natural Heritage Program is part of the Virginia Department of Conservation and Recreation. To learn more, visit www.dcr.virginia. gov/natural\_heritage.

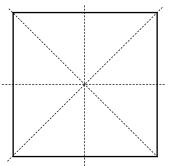
Plant and animal drawings courtesy of Megan Rollins.



## How to Fold

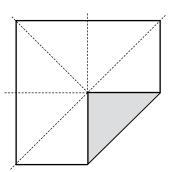
### Step 1

Create creases as shown in the diagram by folding the paper in half vertically, horizontally and diagonally. Unfold.

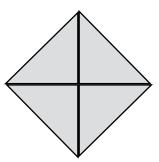


#### Step 2

With colored side down, fold the corner to meet the center point. Repeat with the other 3 corners.

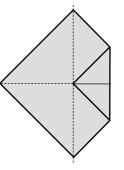


Your project should now look like this.



#### Step 3

Flip. Again, fold the corner to meet the center point. Repeat with the other 3 corners.



#### Step 4

Flip. Gently pry open the pockets to make room for your thumbs and index fingers to operate.

