Community Outreach and Engagement Plan

Individual Communication Preference

Survey Response Summary



Prepared by Dr. Lydia M. Bienlien As of 10/4/22

Background

478 Reponses generated through:

• In person events

- Virginia Dairy Expo (Dayton, VA)
- Virginia Lake Festival (Clarksville, VA)
- New River Valley Fair (Dublin, VA)
- Virginia Ag Expo (Port Royal, VA)
- Virginia State Fair (Doswell, VA)

- Social media
 - Twitter
 - LinkedIn
 - Facebook

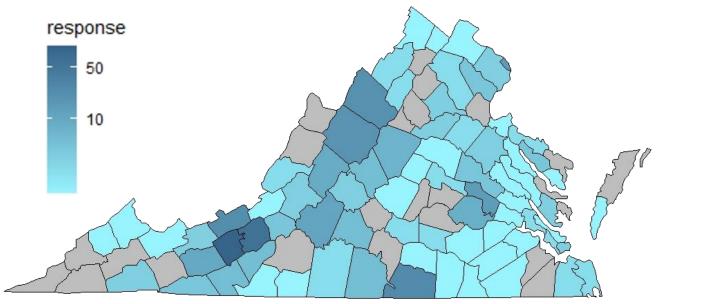


Location data

All Responses (478)

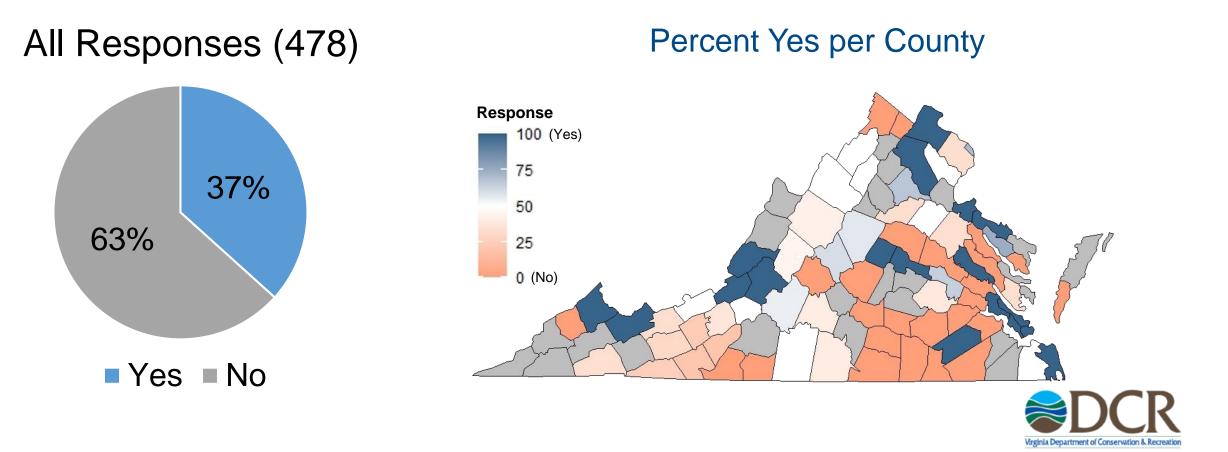
- Virginia (455)
- Other Responses (23):
 - Florida
 - Louisiana
 - North Carolina
 - Washington, DC
 - West Virginia

Number of Responses per County to the Survey

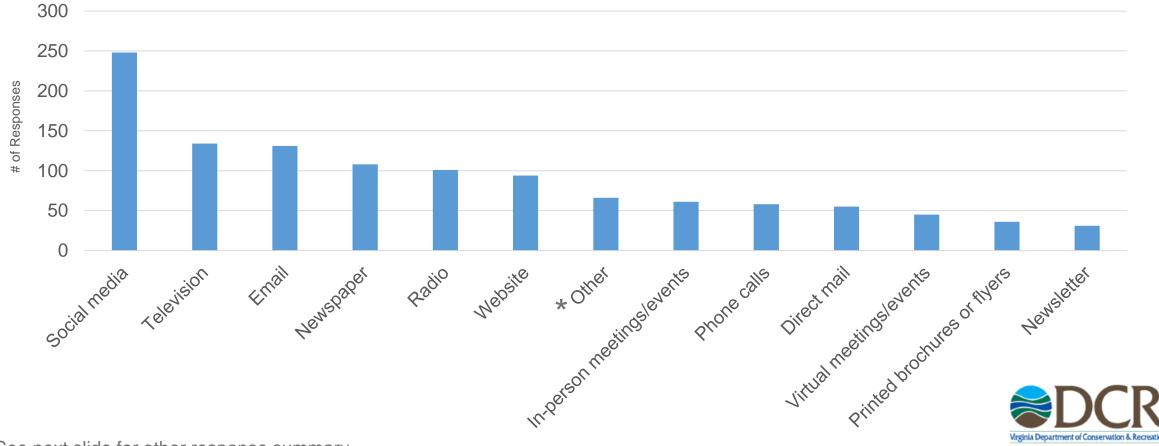




Are you impacted by flooding?



How do you receive information about your community?



* See next slide for other response summary

How do you receive information about your community?

- Other = 66 Reponses
- 32 = word of mouth
- 10 = text messages
- 4 = weather app



Please identify the newspapers, radio stations, social media sites, etc. that you find most helpful in keeping you informed.

286 responses Most common: **Facebook**



